

ARMY COLLEGE OF DENTAL SCIENCES

Chennapur –CRPF Road , Jai Jawaharnagar Post, Secunderabad – 500 087, Telangana Ph: +914029708384, 9347411942 Website: <u>www.acds.co.in</u> Email : <u>army_c@rediffmail.com</u> NAAC Accredited 'A' & Certified ISO 9001 : 2015 & ISO 14001 : 2015

List of Laboratories

Sl No	Year of Study	Subject	Name of Laboratory
1.	BDS 1 st year	Anatomy	1 Cadaver Dissection Laboratory
			2 Histology Laboratory
			3.Osteology Laboratory
-			4. Anatomical Specimen Laboratory
		Physiology	5.Physiology Laboratory
,		Biochemistry	6.Biochemistry Laboratory
		Dental Anatomy, Embryology	7. Dental Anatomy, Embryology and
		and Oral Histology	Oral Histology Practical Laboratory
		Dental Material	8.Dental Materials Laboratory
2.	BDS 2 nd Year	Pharmacology	9.Pharmacology Laboratory
		General Pathology	10.General Pathology Laboratory
		Microbiology	11.Microbiology Laboratory
	40 1	Pre-Clinical Prosthodontics	12.Pre- Clinical Prosthodontics
			Laboratory
	e	Pre-Clinical Conservative	13.Pre-Clinical Conservative Phantom
		Dentistry	Head Laboratory
		Oral Pathology and	14.Oral Pathology and Microbiology
3.	BDS 3 rd Year	Microbiology	Laboratory
4.	BDS 4 th Year	Prosthodontics	15.Crown and Bridge Laboratory
			16.Ceramic & Cast partial Laboratory
			17. Acrylic Laboratory
		Conservative and Endodontics	18.Conservative and Endodontics
			Laboratory
		Orthodontics	19.Orthodontics Preclinical Laboratory
		Pedodontics	20.Pedodontics Preclinical Laboratory
		Oral and Maxillofacial	21.Oral and Maxillofacial Surgery
		Surgery	Laboratory
			22.Advanced Simulation Surgical skills
		10 - 11 - 12 - 12 - 12 - 12 - 12 - 12 -	Laboratory
		2	23. Basic Life Support laboratory
		Periodontics	24. Periodontics Preclinical Laboratory



Principal, PRINCIPAL Army College of Dental Sciences ecunderabad-500 087.

Geotagged Photographs Of Laboratories

Department Of Human Anatomy, Embryology, Histology, Medical Genetics



Students Studying Microscopic Slides



Students Learning Cadaver Dissection

Department Of Human Anatomy, Embryology, Histology, Medical Genetics

Osteology Laboratory



Students Learning The Bony Landmarks


Anatomical Specimen Laboratory



Students Studying The Skeleton

Department Of Human Physiology

Physiology Laboratory



Students Learning Physiology Practicals

Department Of Biochemistry, Nutrition & Diatics


Biochemistry Laboratory



Students Learning Biochemistry Practicals

Department Of Oral Pathology & Microbiology

Dental Anatomy, Embryology And Oral Histology Practical Laboratory



Students Viewing Light Microscope

Students Carving Tooth Models In Wax Blocks

Department Of Prosthodontics & Dento-Facial Prosthetics


Dental Material Practical Laboratory



Undergradiuate Student Learning To Manipulate The Various Dental Materials

Department Of Pharmacology

Pharmacology Laboratory



Students Learning Pharmacology Practicals

Department Of General Pathology

General Pathology Laboratory



Students Learning Generalpathology Practicals

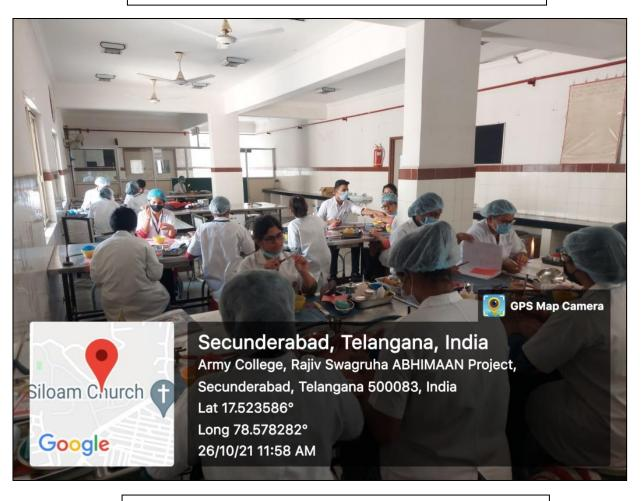
Department Of Microbiology

Microbiology Laboratory



Students Learning Microbiology Practicals

Pre-Clinical Prosthodontics



Students Preparing Occlusal Rims

Department Of Conservative Dentistry & Endodontics





Students Working On Phantom Heads

Department Of Oral Pathology & Microbiology

Oral Pathology & Microbiology Laboratory



Students Learning Through TV Monitor Display Of Microscopic Slides



Crown And Bridge Pre-Clinical Laboratory

Crown Preparation In Process




Ceramic Laboratory



Inside View


Acrylic Laboratory



Acrylic Dentures Being Trimmed

Department Of Conservative Dentistry & Endodontics

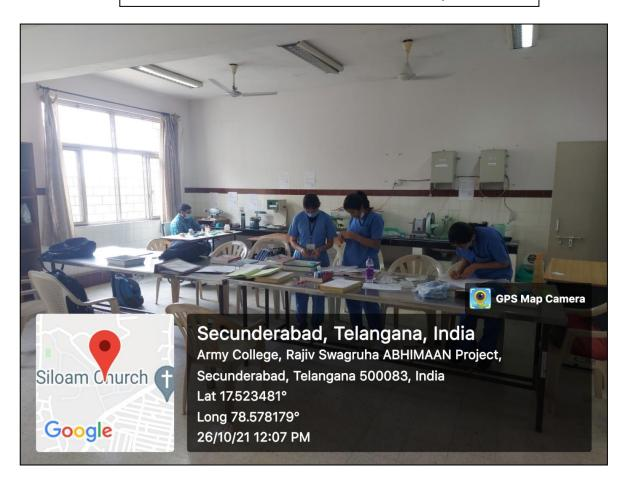
Conservative Dentistry & Endodontics Laboratory



Student Monitoring The Casting Machine

Department Of Orthodontics & Dentofacial Orthopedics


Orthodontics Pre-Clinical Laboratory



Student Learning Pre-Clinical Wire Bending Exercises

Department Of Paedodontics And Preventive Dentistry

Pre-Clinical Laboratory



Outside And Inside View

Department Of Oral And Maxillofacial Surgery

Oral And Maxillofacial Surgery Laboratory

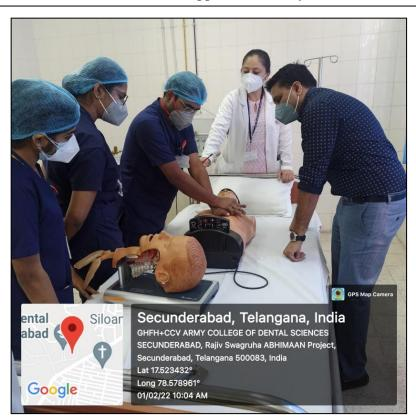


Students Learning Various Suturing Techniques On Suturing Pad



Department Of Oral And Maxillofacial Surgery

Basic Life Support Laboratory



Department Of Periodontology

Periodontics Pre-Clinical Laboratory



Pre-Clincal Gingival Cast Analysis

Geotagged Photographs Of Herbal Garden




Neem Tree (Azadirachta Indica)



Custard Apple Tree (Annona Reticulate)



Bottle Brush Tree (Callistemon)



Sec' bad 500 087

PRINCIPAL

Army College of Dental Sciences ecunderabad-500 087.